# **Accessibility Guide for Dairy Barn**

Tel. 01983 855163, sally@theiow.co.uk www.dairybarnisleofwight.co.uk

#### Contact for accessibility enquiries: Sally Richards



#### Welcome

Dairy Barn is a luxury 5\* Gold Award three-bedroom barn conversion located in an idyllic and peaceful rural setting on a working farm. It was originally built in the 1800's of traditional stone as a dairy parlour but has been tastefully converted and furnished to a very high standard. It offers three en-suite double bedrooms (sleeping 6), a large well equipped kitchen with Aga and an electric oven & hob, separate dining room and spacious lounge with a wood-burner and SKY TV. It also has a private 2-acre woodland garden for exclusive use by guests.

Watch the video: 360 degree view

## At a Glance

## **ð** Level Access

- The main entrance has 1 step. There is no lift and no ramp.
- There is level access from the main entrance to:
  - Lounge
  - Downstairs Cloakroom
  - Garden

## **4** Access with steps

- There are steps from the main entrance to:
  - Bedroom
  - Farm courtyard

## **Bedrooms**

• We have non-allergic bedding.

### 🄷 Visual

- The walls and the doors have high colour contrast.
- We have information in large print.

### **Getting here**

Dairy Barn Manor Road Wroxall PO38 3DF

# Travel by public transport

- You can get to Dairy Barn by bus.
- There are buses that run from the three ferry ports of Yarmouth, Cowes and Fishourne into Newport where there is a connecting bus to Wroxall (No 3 Route). The bus stops at the bottom of Manor Road by the public house, The Star, which is about half a mile away from Dairy Barn. Manor Road is a country lane with no pedestrian pathways and is uphill. The bus stop is 0.50 miles / 4.8 km from Dairy Barn.
- The bus operator is Southern Vectis

### Travel by taxi

- You can get a taxi with Macs by calling 01983 862344. The taxi company has a wheelchair accessible vehicle.
- You can get a taxi with Charlies Taxis by calling 07515 853698.

### Parking

- We have a car park. There are accessible parking spaces. The parking is less than 50 metres from the main entrance. Parking is free.
- There is a drop-off point at the main entrance. The drop-off point has a dropped kerb.
- From the car park to the entrance, there is level access. The route is 10000mm wide, or more.
- Parking is in front of building with drop off just outside the front door



Car parking area opposite the Dairy Barn



Parking in farm courtyard right in front of barns

# Arrival

# Path to main entrance

- From the street to the main entrance, there is level access.
- The path is 3850mm wide, or more.

### **Main entrance**

- The main door is side hung and manual.
- The door is 1170mm wide.
- The main entrance has 1 steps.



Farm and Dairy Barn entrance off Manor Road



Entrance opening up to farm courtyard with Dairy Barn on left

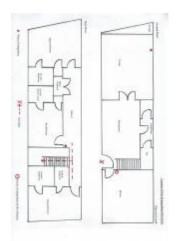


Front door to property with step 190mm in height

### **Getting around inside**

#### Visual Impairment - General Information


• We have high colour contrast between walls and doorframes.




Floor plan of the Dairy Barn from which you will see the accommodation is on two floors

## Bedrooms

- All bedrooms have windows.
- Bedrooms have ceiling lights, bedside lamps and natural daylight.
- Lights are halogen. All bedrooms are non-smoking.
- We have non-allergic bedding.
- All bedrooms have fitted carpets.
- We do not take pets other than assistance dogs
- We can move the bedroom furniture, to improve accessibility.
- No bedrooms have level access. The bedroom nearest the main entrance has 12 steps.
- All bedrooms are ensuite.
- We have bathrooms with a separate shower.
- We have bathrooms with a bath and overhead shower. The walls and the fittings have high colour contrast.
- The direction of transfer onto the toilet is to the left and right.



Separate shower in Blue Bedroom en-suite which has a threshold entrance step to shower of 330mm



Master Bedroom en-suite with shower over bath - lip of bath 560mm from floor



#### **Kitchen**

- We have a separate kitchen and dining room. From the main entrance to the kitchen, there is level access.
- The route is 710mm wide, or more.
- The door is 760mm wide.
- The work surface is available at a height between 650mm and 900mm.
- The hob is available at a height between 650mm and 900mm.
- The sink is available at a height between 650mm and 900mm.
- The oven is available at a height between 650mm and 900mm.

- The table and plates have high colour contrast.
- From the main entrance to the dining room, there is level access. The route is 710mm wide, or more. The door is 760mm wide.
- There is a kitchen table in the Kitchen which has a underspace height clearance of 630mm



Entrance to Kitchen by front door



Kitchen worktops



Kitchen table



Dining Room off of front entrance

# Lounge

#### Lounge


- From the main entrance to the lounge, there is level access. The route is 1000mm wide, or more. The door is 1400mm wide.
- There are double doors opening inwards to Lounge




Double doors from Dining Room to Lounge

#### **Downstairs Cloakroom**

- From the main entrance to this area, there is level access. The route is 730mm wide, or more.
- The door is 760mm wide.
- The downstairs Cloakroom has two doors, narrowest part of first is 730mm and second door to right is 710mm.



Main door to downstairs Cloakroom



Inner door to downstairs Cloakroom

### **Getting around outside**

### Garden

- From the main entrance to the gardens, there is level access.
- The route is 1220mm wide, or more.
- Access to garden is across the lane via a gate or alternatively a wooden footbridge



Main entrance to garden



Alternative footbridge to garden

#### Farm courtyard

- The route is 1170mm wide, or more. The entrance is 1170mm wide.
- From the main entrance to the area, there is 1 step.
- There are two bench seats and and a pic-nic table located in the front of Dairy Barn for guests use



Front of Dairy Barn

### **Customer care support**

#### **Accessibility equipment**

- The nearest toilet area for assistance dogs is in private garden across lane which Dairy Barn guests have exclusive use of
- We have an area to charge mobility scooters and battery powered wheelchairs.

- There is an outside power point in the open garage of The Hay Loft which adjoins Dairy Barn
- You can hire mobility equipment from Coastal Mobility, Isle of Wight by calling 01983 866431.

#### **Customer care support**

- We have information in large print.
- Guest information can be printed in larger print if required. If there is a maintenance issue with Dairy Barn, our Property Manager, Sally Richards, is on call

Guide last updated: 30 May 2019